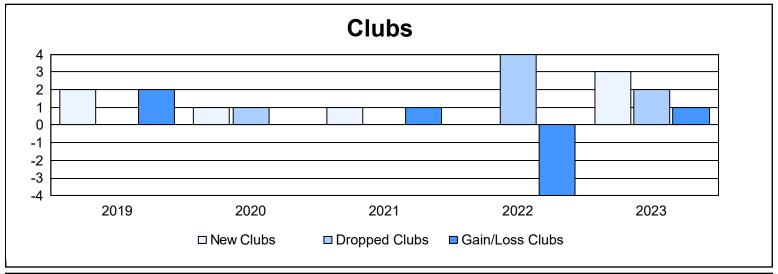
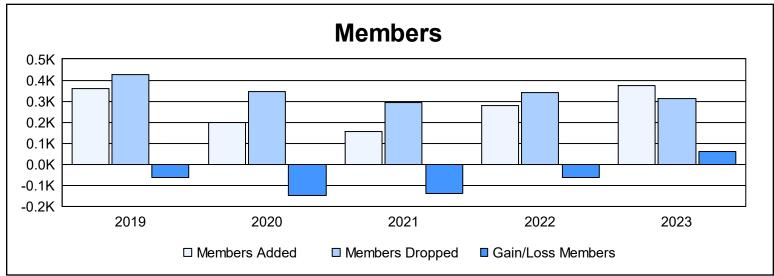
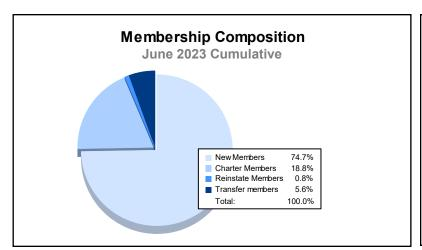
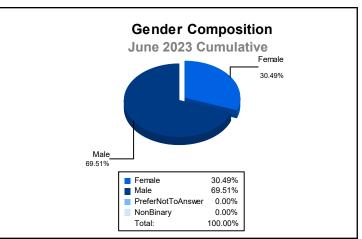
District 108 L As of June 2023 Cumulative

Year	New Clubs	Dropped Clubs	Gain/ Loss Clubs	New Members	Charter Members	Reinstate Members	Transfer Members	Total Member Added	Total Members Dropped	Gain/ Loss Members
2018-2019	2	0	2	266	45	11	40	362	427	-65
2019-2020	1	1	0	144	25	7	20	196	346	-150
2020-2021	1	0	1	105	21	12	16	154	294	-140
2021-2022	0	4	-4	217	15	7	38	277	339	-62
2022-2023	3	2	1	278	70	3	21	372	312	60
Average	1	1	0	202	35	8	27	272	344	-71









MBR0065 Page 2 of 2 5/10/2024 0:27:25PM